



Welcome to the Richmond Public School Uniform Store

The School Locker is proud to be working in partnership with your school. Our goal is to provide great shopping experiences for families. Our retail stores are inspired by a simple idea – one store with everything you need for school.

The School Locker is delighted to extend a warm and friendly invitation to shop for uniforms in the Richmond Public School uniform store which is opening soon on your school campus.

We aim to provide your school community with excellent service, quality products and a wider product range than you would usually expect to find in a school uniform store.

Purchases you make from the school uniform store, from any of The School Locker superstores and from The School Locker website will generate revenue for your school.

Campus store opening hours

Wednesdays 2:00pm - 4:00pm

Payment options

The School Locker accepts cash, EFTPOS, Visa and Mastercard. Interest free and leasing terms are available for technology purchases. Ask the campus store staff for more details.

Can I order my uniforms online?

Uniforms are available for purchase online at *theschoollocker.com.au*.

When purchasing online you may choose to have your order shipped to you, or collect your order from the school uniform store.

A wide range of technology devices, sports equipment, musical instruments, footwear and stationery is also available for purchase on The School Locker website.

Get the Student Advantage

Every student is eligible for a free Student Advantage membership which provides access to Student Advantage pricing online, and ensures your school earns revenue from all purchases you make at any of The School Locker stores.

Visit our website to set up your Student Advantage number online or visit the school uniform store and our friendly staff will be happy to help you.

theschoollocker.com.au/customer/account

For more information

Contact Irene Grech

Email Richmond.PublicS

@theschoollocker.com.au

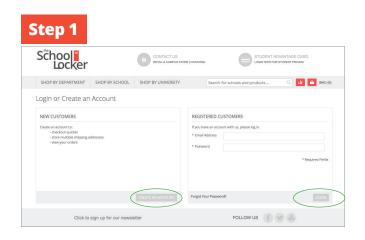
Phone 02 8796 2100

Website theschoollocker.com.au



Quick guide to setting up your Student Advantage Membership online.

Get started by visiting theschoollocker.com.au/customer/account/

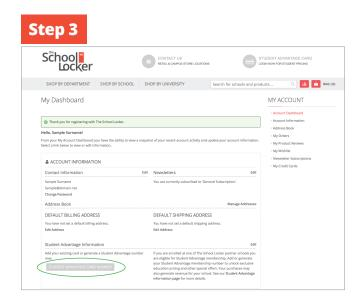


Are you a new customer?

Click CREATE AN ACCOUNT and go to Step 2.

Do you have an account but need to set up your Student Advantage Membership?

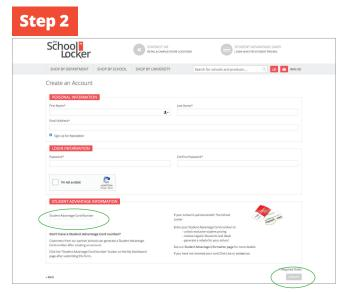
Login to your account using the *Registered Customers* form Refer to **Step 3** instructions.



You will be re-directed to the My Dashboard page.

Click on the **STUDENT ADVANTAGE CARD NUMBER** button.

You will be re-directed to the Edit Account Information page.

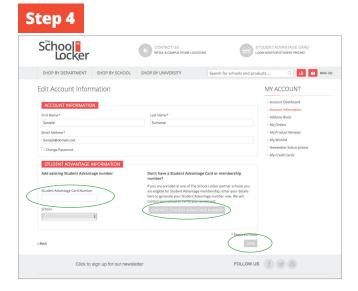


Complete the Create an Account form.

If you DO have a Student Advantage number provided by your school (via email or on a Student Advantage Card) enter it in the *Student Advantage Card Number* field and click **SUBMIT**.

That's it, you're finished. This will immediately assign your Student Advantage Number to your account so you see Student Advantage Pricing when you login.

If you DON'T have a Student Advantage Number, skip the *Student Advantage Information* section and click **SUBMIT**.



If you DO have a Student Advantage Number enter it in the Student Advantage Card Number field and press SAVE.

If you DON'T have a Student Advantage Number click on GENERATE STUDENT ADVANTAGE NUMBER button.

A pop-up window will appear. Complete your details including Parent/Guardian Name, Email Address, Student Name, School and Year Level. Click **SUBMIT**.

This will immediately assign your Student Advantage Number to your account. Click **SAVE** and you will see Student Advantage Pricing each time you login.